#### Energy Audit - In Home Assessment

Eco Advantage Energy Advisors

What happens during a Residential Energy Assessment?

This presentation details proceedures and protocols followed by an Energy Advisor during an in-home visit for a typical residential energy assessment.

### A typical home...




#### The Energy Advisor arrives.




## The Assessment begins with pictures...



# ...and measurements documenting the exterior.



# Home comfort systems are photographed...



#### ...and documented.




#### Heating systems are verified.




### ...and checked for their energy efficiency...




# ...as are Domestic Hot Water systems.




## The building envelope is examined...




#### ...from the attic...



#### ... to the wall insulation...




#### ...to the basement construction.



### In the average assessment, the Energy Advisor records...




### ...over 5 pages of data.




## The Energy Advisor performs a Blower Door test on the home.




### A powerful fan depressurizes the home to -50 Pa....



# ...and the Advisor checks the home for air leakage.



# Finally the Advisor presents the preliminary findings...



# ...and recommends possible energy efficiency upgrades.



## Another in-home assessment completed!

